

Customizing APEX Universal Theme

Practical Examples

Who are we?

APEX Experts is a small group of leading APEX Experts. Our goal is to become the number one address for APEX projects in the german speeking area.



Denes Kubicek





Markus Hohloch





Tobias Arnhold





















Agenda

- Different Examples Different Approaches
- Code stored in the Theme Roller
- Code stored in the File System Path Syntax
- Modifying single Application Elements
- Item Container



History

- Created a lots of different Templates for many applications starting with APEX 2.0
- The approach changed from version to version
- Difficulties after major version changes
- As of APEX 5 the things changed and the layout "security" becomes much higher with UT



Problems in the Past

- Templates a lots of different templates
- Table based and
- Required CSS Tuning



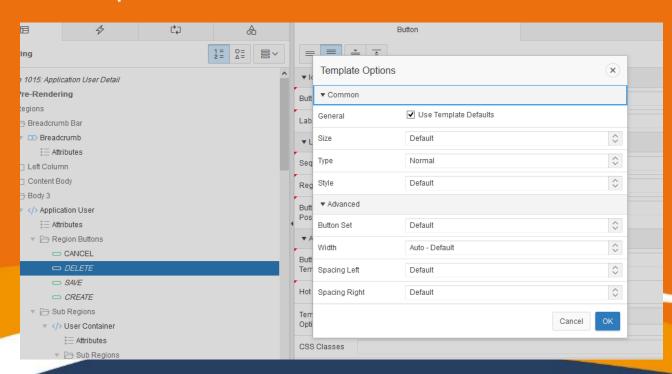
Current Situation

- One Theme 42
- Few Templates per Type
- Tuning with Template Options



Current Situation

- Declarative
- One Click
- No Additional Template
- No CSS





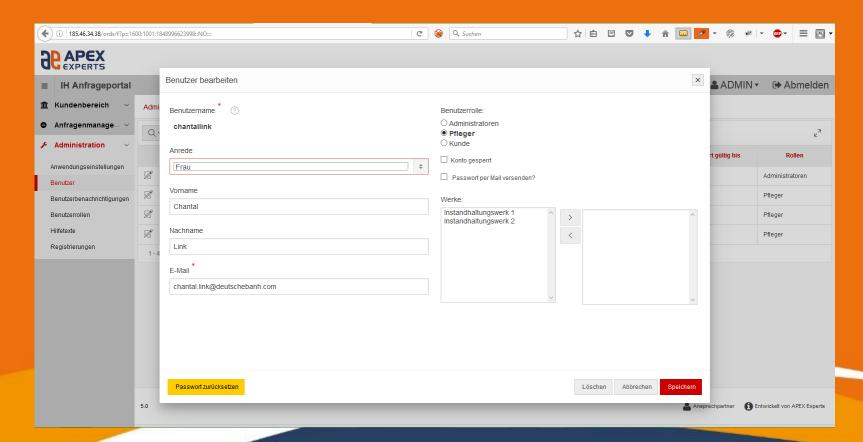
Using Template Options

Create your own - Examples

< > Button Templates: 1 of 4	? Name:	My Yellow Button 🥎			Cano	el Delete	Apply Changes
Show All	Name	Subscription	Template Options	Definition	Comments		abstitution Strings
This template is local to this application and is discussfued, incindual templates cannot be substituted when the associated them is substituted. As an alternative to deliming local templates, you could add new templates to the master them then easily push or pull them into this application.						ie master meme, and	
Template Options						A	Add Template Option
Preset Template Options:	Size	Default					
	Size	Delauit	\Q				
	Style	Default					
	Туре	Normal	\$				
	▼ Advanced						
	Button Set	Default					
	Spacing Left	Default	\$				
	Spacing Right	Default	○				
	Width	Auto - Default					
Default Template Options:	No matching template options defined.						
Name		Sequer	Sequence <u>⊾</u> ↑			G	Group
My Yellow Button		60		myYellow		Туре	
▶ Global Template Options							



Placing Custom CSS in a single File – Theme Roller

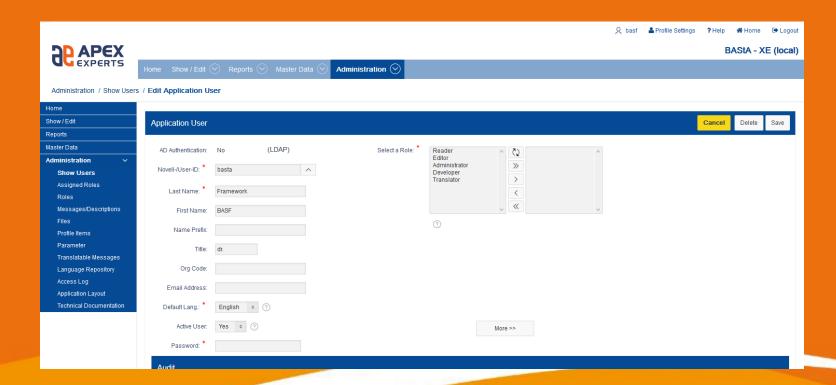




- Advantages:
 - Can be installed by using one packaged application on any server – no need to get anything from the file system.
 - It covers the basic needs own template in the appropriate custom layout.
 - Can be extended by adding additional code to the template or on pages.

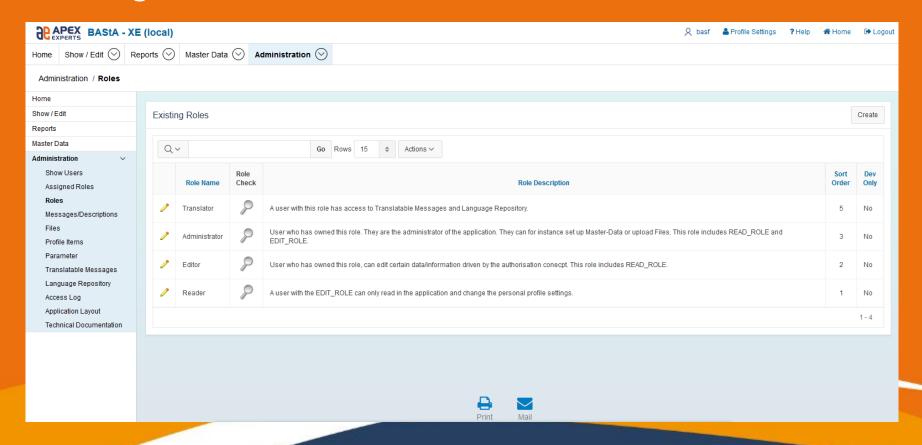


Using CSS Patch





Using CSS Patch





Reasons:

- Loaded after the original ressources.
- Overriding the originals with custom.
- Changes on a more detailed level possible than with a Theme Roller.



- How does it work:
 - THEMEPATH = [folder on the server containing a file structure]
 - THEME_COLOR = [Basic UI color, i.E. blue,red, ...]
 - /blue (contains the logo images)
 - /[other colors] (corporate logo for {other colors set by THEME_COLOR})
 - /images (other images independant from the color style)



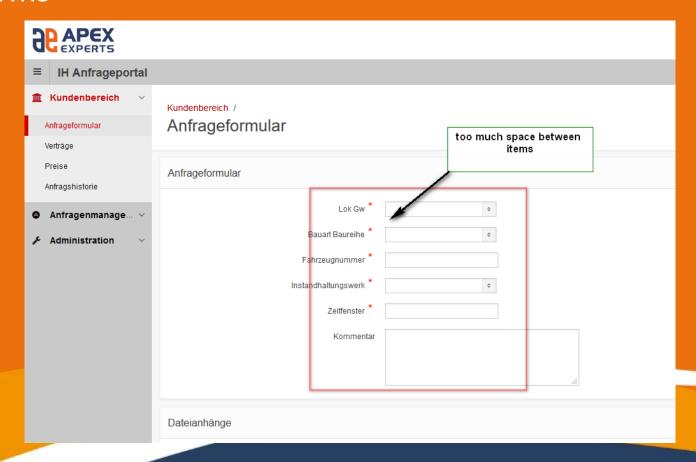
- How does it work:
 - Other files:
 - basf_ut.js: javascript functions for one layout
 - blue.style.css: css file for blue layout
 - sapui5.css: css for sap5 UI



- How does it work:
 - Application > User Interfaces > Desktop > User
 Interface Details > JavaScript > File URL's
 - #THEMEPATH#basf_ut.js



Forms





Forms

```
.t-Form-labelContainer {display:block;white-space:nowrap}

.t-Form-inputContainer, .t-Form-inputContainer.col, .t-Form-labelContainer, .t-Form-labelContainer.col {
   padding-top: .2rem !important;
   padding-right: .6rem !important;
   padding-bottom: .3rem !important;
   padding-left: .6rem !important;
}

.t-Body-contentInner {
    padding: 6px !important;
}
```

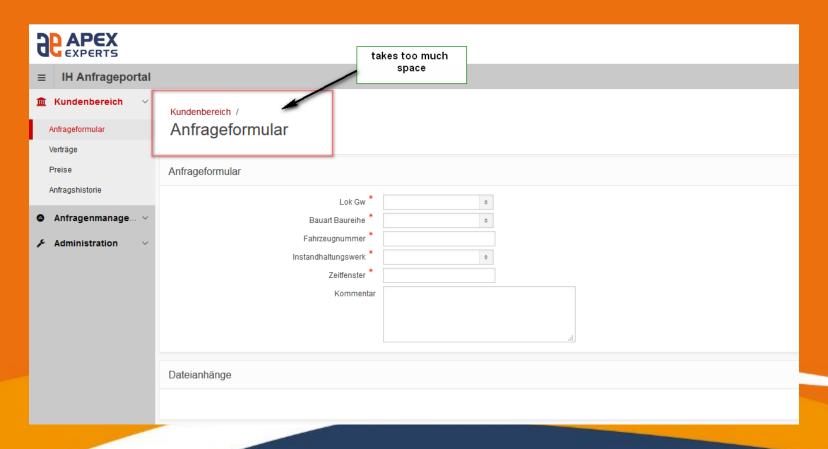


Forms (much better)

RAPEX EXPERTS	
≡ IH Anfrageportal	
	Kundenbereich / Anfrageformular
Anfrageformular	Anfrageformular
Verträge	, amagerormala.
Preise	Lok Gw *
Anfragshistorie	Bauart Baureihe *
♠ Anfragenmanage ∨	Fahrzeugnummer *
	Instandhaltungswerk *
Administration	Zeitfenster *
	Kommentar
	.:
	Dateianhänge
	Korrektive Instandhaltungsleistungen



Breadcrumbs



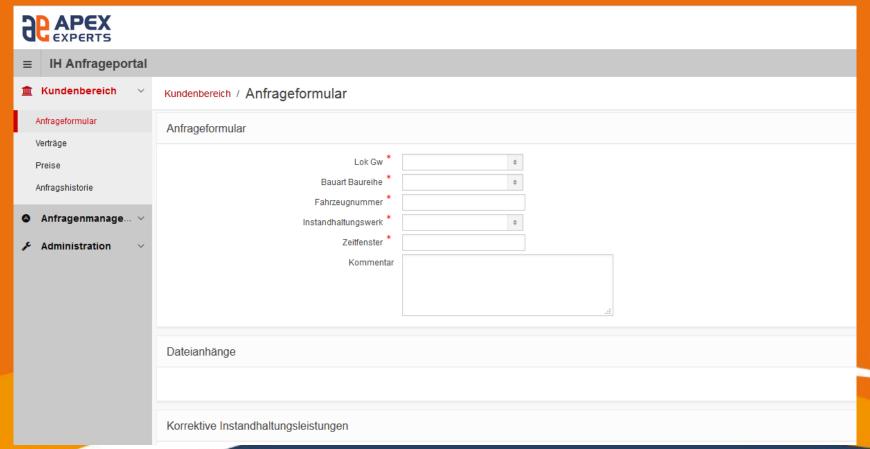


Breadcrumbs

```
.t-BreadcrumbRegion-body {padding-top: 8px !important; padding-bottom: 6px !important; padding-left: 18px !important; }
.t-Breadcrumb {display:flex;
  list-style:none; vertical-align:top !important}
.t-Breadcrumb-item {position:relative; bottom: -4px; left: 0px;}
.t-Breadcrumb-item:last-child {position:relative !important; bottom: 0px !important; left: 3px !important; font-size: 1.7em !important; }
```



Breadcrumbs (much better)



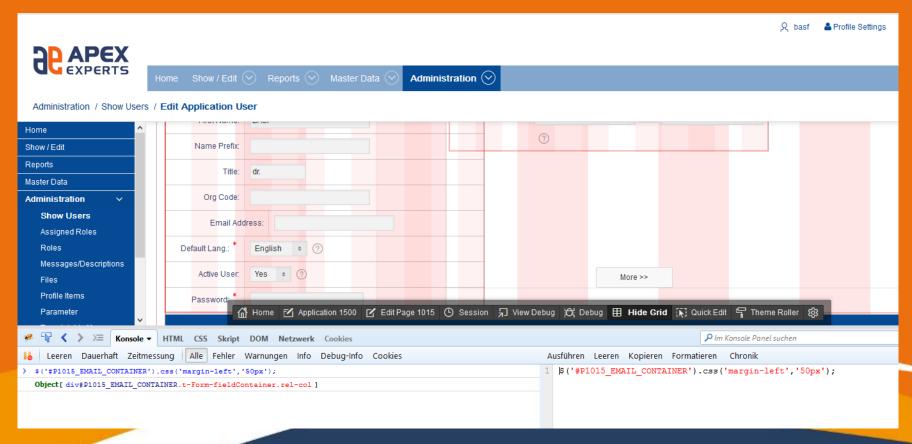


Breadcrumbs

APEX EXPERTS	takes too much
≡ IH Anfrageportal	space
<u>m</u> Kundenbereich ∨	Kundenbereich /
Anfrageformular Verträge	Anfrageformular
Preise	Anfrageformular
Anfragshistorie	Lok Gw *
♠ Anfragenmanage ∨	Bauart Baureihe * •
	Fahrzeugnummer * Instandhaltungswerk * Zeitfenster * Kommentar
	Dateianhänge

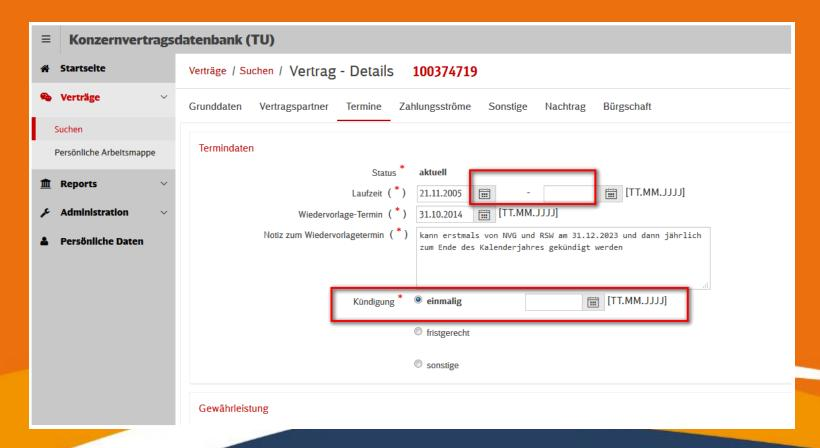


Item Container





Important for complex forms





Important for complex forms

■ Konzernvertragsdatenbank (TU)					
♠ Startselte	Verträge / Suchen / Vertrag - Details 100374719				
№ Verträge ∨	Grunddaten Vertragspartner Termine Zahlungsströme Sonstige Nachtrag Bürgschaft				
Suchen					
Persönliche Arbeitsmappe	Termindaten				
m Reports ~	Status aktuell Laufzeit (*) 21.11.2005 - [TT.MM.JJJJ]				
Administration	Wiedervorlage-Termin (*) 31.10.2014 [TT.MM.JJJJ]				
Persönliche Daten	Notiz zum Wiedervorlagetermin (*) kann erstmals von NVG und RSW am 31.12.2023 und dann jährlich zum Ende des Kalenderjahres gekündigt werden				
	Kündigung * © einmalig				
	fristgerecht Monate Bitte wählen				
	sonstige				
	Gewährleistung				
	Es sind keine Gewährleistungen zugeordnet.				

